

# A-700 Series Cutout — Reverse Current, Rated up to 300 Amps, 28 Vdc

### **Product Facts**

- SPST NO, Double break
- **■** Gasket sealed
- Meets many requirements of MIL-PRF-6106



## See Part Number Listing on Last Page

#### **Performance Data**

#### **Electrical Characteristics**

Contact Arrangement — SPST NO, Double Break

Rated Operating Voltage — 28 Vdc

Resistive Rating — 300 Amps

Reverse Current Dropout — 9 to 25 Amps

**Differential Pickup** —  $.5 \pm .15$ 

#### **General Characteristics**

Temperature Range — -55°C to +71°C

Operating Cycles (Life) at Rated Resistive Load, Min. — 50,000 cycles

Operating Cycles (Life)

Mechanical, Min. — 100,000 cycles

Electrical —50,000 min.

#### Dielectric Strength -

All Circuits to Ground — 1,250 Vrms Circuit to Circuit — 1,250 Vrms Coil to Ground and Aux. Contacts -500 Vrms

Weight, Max. -A-700AAP — 2.9 lbs A-700ZC-7. A-700ZG — 2.5 lbs

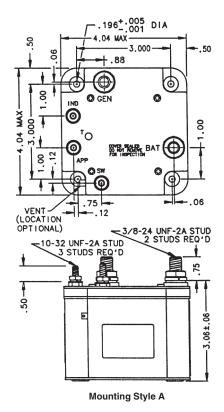
### **Coil Characteristics**

Duty Cycle — Continuous

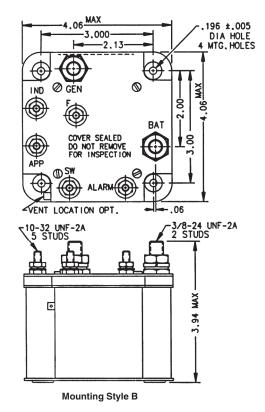
Duty Cycle when using "APP" -Intermittent

Nom. Coil Voltage — 24 to 30 Vdc Pickup Voltage, Max. — 18 Vdc

**Dropout Voltage** — 0.5 to 7.0 Vdc



For factory-direct application assistance, phone 419-521-9500 or fax 419-526-2749.

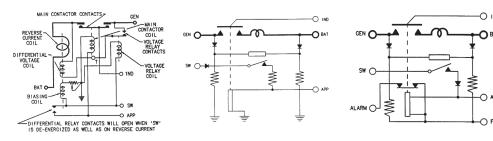


www.te.com



# A-700 Series Cutout — Reverse Current, Rated up to 300 Amps, 28 Vdc (Continued)

Circuit Configurations (Consult factory for other available circuit configurations)



**Circuit Configuration 1** 

**Circuit Configuration 2** 

**Circuit Configuration 3** 

HARTMAN Part Number	Construction Type	Mounting Style	Coil Type	Circuit Config.	TE Part Number
A-700AAP	Gasket/Vented	Α	Continuous	1	1616109-1
A-700ZC-7	Gasket/Vented	Α	Continuous	2	1616109-7
A-700ZG	Gasket/Vented	В	Continuous	3	1616109-9

For factory-direct application assistance, phone 419-521-9500 or fax 419-526-2749.

For additional support numbers

please visit www.te.com